Published: August 2023

SEN2 2023 Easy Read



The SEN2 Data release is a large data set released every year.

Local Authorities provide the Department for Education with their data, so it can all be stored in one place.

The data is one year behind, and is published in June with the data from the whole of the year before.



The data includes information about individuals with Special Educational Needs and Disabilities, Education, Health and Care Plans (EHCPs), and Appeals.

It is used to make sure that Local Authorities are doing their jobs how, and when, they should be.



As of January 2023, Swindon has a total of **2324 Open EHCPs**.

That's 60 more than in 2021.



As of January 2023, there are **517,026 Open EHCPs** in the whole of England.

That's 43,771 more than in 2021.

Published: August 2023



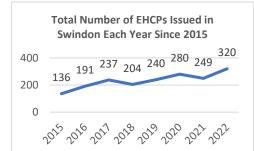
In 2022, Swindon Borough Council received **586 requests for an Education Health and Care Needs Assessment (EHCNA)**.

This is 128 more requests than in 2021.



In 2022, **114,457 requests for an EHCNA** were made in the whole of England.

That's 21,155 more than in 2021.



In 2022, Swindon Borough Council issued **320 New EHCPs**.

This is 71 more EHCPs issued than in 2021.



In 2022, **66,356 EHCPs** were issued in the whole of England.

That's 4,176 more EHCPs issued than in 2021.



71.11% of all new EHCPs issued in 2022 were issued within 20-weeks in Swindon.

This does not include EHCPs issued due to an appeal decision.

This is 14.49% less than in 2021.

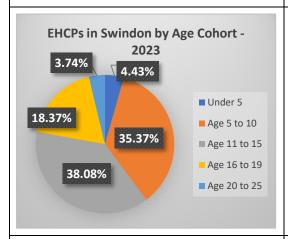




49.14% of all new EHCPs issued in 2022 in the whole of England were issued within 20-weeks. This does not include EHCPs issued due to an appeal decision.

This is 8.76% less than in 2021.

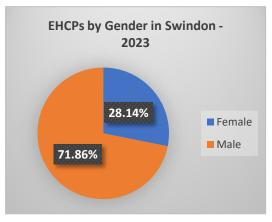
This means that Swindon is well above the national average!



In Swindon, the largest percentage of EHCPs are for children and young people aged 11-15 years old.

That's 885 children and young people!

Only a small number of young people aged 20-25 have an EHCP in Swindon.



In Swindon, the largest percentage of EHCPs are for males.

That's **1670** children and young people!





In Swindon, the largest percentage of EHCPs are for children and young people listed as 'White'.

That's **1706** children and young people!

Only **8% of EHCPs** in Swindon are for Asian / Asian British children and young people.

Only **2.45% of EHCPs** in Swindon are for Black / African / Caribbean / Black British children and young people.



In Swindon, most children and young people with an EHCP are in a mainstream school – **45.22%.**

That's **1051** children and young people!

Nationally, **40.41%** of children and young people with an EHCP are in a mainstream school.



In Swindon, **34.72%** of children and young people with an EHCP are in a Special School.

That's 807 children and young people!

Nationally, **32.67%** of children and young people with an EHCP are in a Special School.

Published: August 2023



In Swindon, during 2022 a total of **79** requests for mediation – that's 56 more than in 2021.

12 of those Mediations resulted in a Tribunal being requested (this is the same number as in 2021).



If you would like to know more about the national figures, or see the numbers for yourself, you can find them through the link below:

https://explore-educationstatistics.service.gov.uk/findstatistics/education-health-and-careplans



If you have any questions or concerns about the information in this document, please email us at:

SENDService@swindon.gov.uk